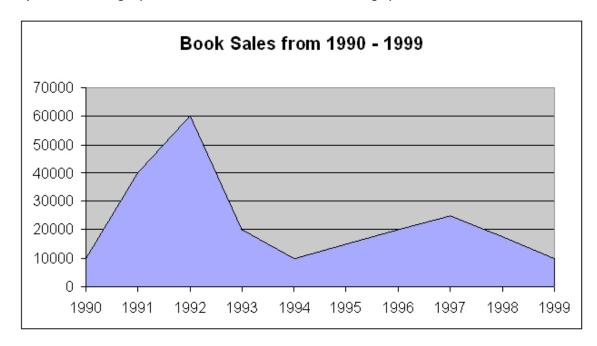
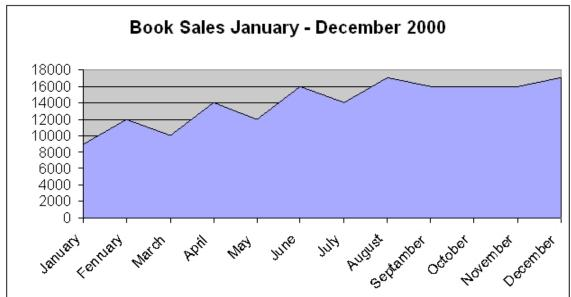
Name & Date:

Objective: IELTS Writing



A) Look at the graphs below and answer the following questions





English Supplementary Material

Name & Date:





1) Changes can be described by in more detail by modifying a verb with an adverb. Using a verb from the box on the left and an adverb from the box on the right, make sentences describing changes in the graphs above.

increase – decrease – decline fall – rise - drop	slightly – dramatically – sharply steadily – rapidly – moderately slowly– gradually
	Slowly- gradually

- a) 1990 1992
- e.g. Sales increased/rose dramatically/sharply from 1990 to 1992.
- b) 1992 1994
- c) 1994 1997
- d) 1997 1999
- e) July August 2000
- f) November December 2000

В	
С	
D	
E	
F	

English Supplementary Material

Name & Date:

Objective: IELTS Writing



B) Choose a preposition from the box bellow and fill in the blanks in the paragraph.

at – of – in – by – to - from		
1) There was an increase _	50,000 between 1990 and 1992.	

2) _____ 1994 ____ 1997, sales rose steadily ____ over 20,000. 3) Overall sales peaked _____ nearly 60,000 ____ 1992.

4) Sales plummeted _____ about 10,000 over the next two years.

5) In the year 2000, sales started _____ around 10,000. 6) In the first month _____ 2000, there was a rise ____ around 2,000.

7) After some fluctuations, sales in 2000 reached their peak _____ just over 15,000.

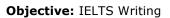
8) Sales rose _____ about 5,000 since the beginning ____ the year.
9) Sales increased ____ over 10,000 between 1994 and 1997.

10) Sales dropped _____ more than 10,000 between 1997 and 1999.

1	6	
2	7	
3	8	
4	9	
5	10	

English Supplementary Material

Name & Date:





C) Fill in the blanks with the phrases from the box.

Just over – well over – In the first six months – slightly more than – well under
over the next three years - almost - or so - over the next two years - approximately

1 10,000 copies of the book were sold in 1990. Sales increased dramatically 2
to peak at 3 60,000 in 1992. However, sales then fell sharply to 4
30,000 in the following year, and they went down a further 12,000 $\bf 5$ between 1993
and 1994. There was a steady increase in sales $\bf 6$, and by 1997 there had been a rise
of 7 10,000. However, after this sales began to drop once more to 8 10,000
in 1999
9 of the year 2000, sales fluctuated, although there was a moderate increase

in July/August, reaching a peak at **10** _____ 15,000.

1	6	
2	7	
3	8	
4	9	
5	10	